FOLLOWING DIRECTIONS

Following Directions

- 1. Start at the pig
- 2. Travel north until you reach a trail sign
- 3. Go in the **trail sign direction** for 5 squares
- 4. Move 1 square south
- 5. Travel **east** until you find a trail sign that means stop
- 6. Travel south 2 squares
- 7. Travel northwest 1 square
- 8. Travel west 4 squares
- 9. What picture are you at?

Following Directions

- 1. Start at the snake
- 2. Travel west 1 square
- 3. Travel **south** one square
- 4. Travel east until you find a trail sign
- 5. Go in the **trail sign direction** until you see the sign that means to turn right
- 6. Go southeast 3 squares
- 7. Go west 2 squares
- 8. Go north 2 squares
- 9. What picture are you at?

Following Directions

- 1. Start at the happy face
- 2. Travel **southwest** one square
- 3. Travel south 1 square
- 4. Follow the **trail sign** and go 5 squares
- 5. Travel south 2 squares
- 6. Travel **west** until you come to a trail sign
- 7. Travel in the direction of the trail sign 4 squares
- 8. Travel east 3 squares
- 9. What picture are you at?

Following Directions

- 1. Start at the cat
- Look for a trail sign near you that tells you to go in a direction. Move to the square with that trail sign
- Travel in the direction of the trail sign 3 squares
- 4. Travel south 3 squares
- 5. Travel **northwest** 2 squares
- 6. Travel **south** 3 squares
- 7. Travel **east** until you get to the "do not go this way" sign (ignore any other trail signs on the way)
- 8. Travel **northwest** 4 squares
- 9. What picture are you at?

Following Directions

- 1. Start at the rabbit
- 2. Travel south 2 squares
- 3. Travel **northwest** until you get to a trail sign
- Travel in the direction of the trail sign 1 square
- 5. Travel west 2 squares
- 6. Travel **south** as far as you can go (ignore the trail sign)
- 7. Travel **northeast** 2 squares
- 8. Travel **south** 2 squares
- 9. What picture are you at?

Following Directions


- 1. Start at the mouse
- 2. Travel east until you get to a trail sign
- Travel in the direction of the trail sign 1 square
- 4. Travel southeast 4 squares
- 5. Travel **west** until you get to a trail sign
- Travel in the direction of the trail sign 2 squares
- 7. Travel **west** 2 squares
- 8. Travel **south** 2 squares
- 9. What picture are you at?

Following Directions


- 1. Start at the bird (NOT the duck)
- 2. Travel **north** until you get to a trail sign
- Travel in the direction of the trail sign
 squares
- 4. Travel **southwest** 2 squares
- 5. Travel **east** 5 squares
- 6. Travel **north** until a trail sign stops you
- 7. Travel **southwest** 2 squares
- 8. Travel west 1 square
- 9. What picture are you at?

Following Directions

- 1. Start at the duck
- 2. Travel **south** 3 squares
- 3. Travel east until you get to a trail sign
- 4. Travel in the **direction of the trail sign** until you come to another trail sign
- 5. Travel in the **direction of the trail sign** until you come to another trail sign
- 6. Travel **south** 2 squares
- 7. Travel **west** 4 squares
- 8. Travel **northeast** 1 square
- 9. What picture are you at?











A5





B1





B3

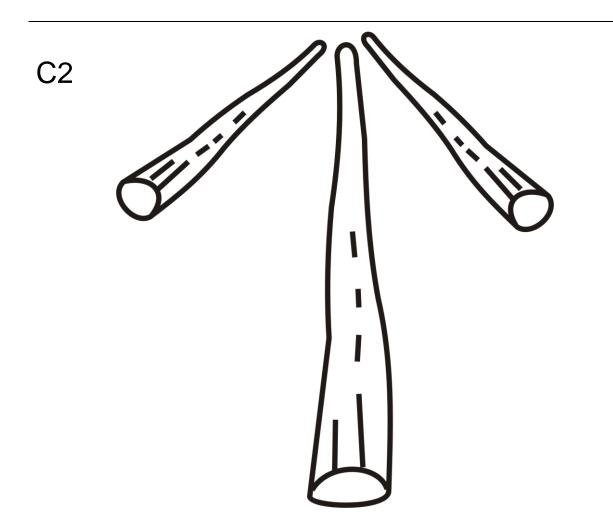













C3




C4










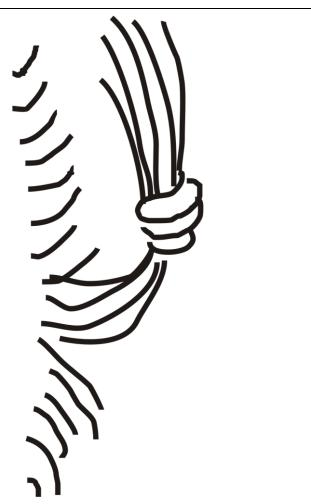
D3



D4




D5

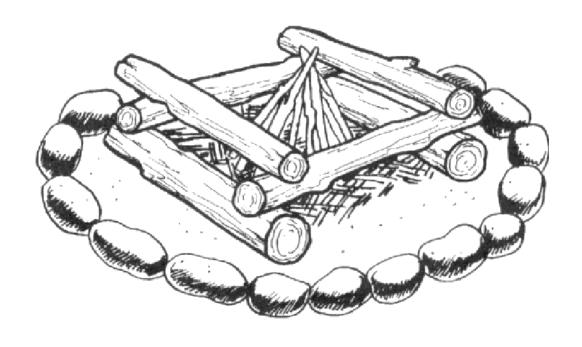


E1




E2






E4




E5




F1









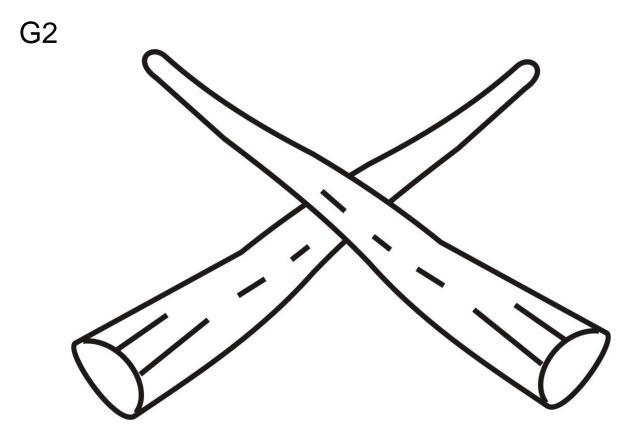
F4




F5











G4

